

QOOL Dash user help guide – for additional assistance not found in this user guide,

please contact QCCAT on 3176 4400

Default setting/user homepage

User homepage is linked to the facility first selected when the QOOL account was set up. To change this & update facility, go to QOOL -> Account Management -> My Account -> Position Details -> Facility – select from drop down menu, then click 'Save' at bottom of page

Selecting your data

1. Items appearing in green, or having a green 'dot' indicate current selections (also listed under 'Applied filters')

Select you	ır data							
HHS: Metro S	South	•	•					
Facility: PAH MDT: Breast	Multidisciplinary Meeting		÷					
Year: 2011			Ŧ					
Month								
Applied filte MDT Facility HHS Year	ers • Breast Multidisciplinary Me • PAH • Metro South • 2011	etinç						

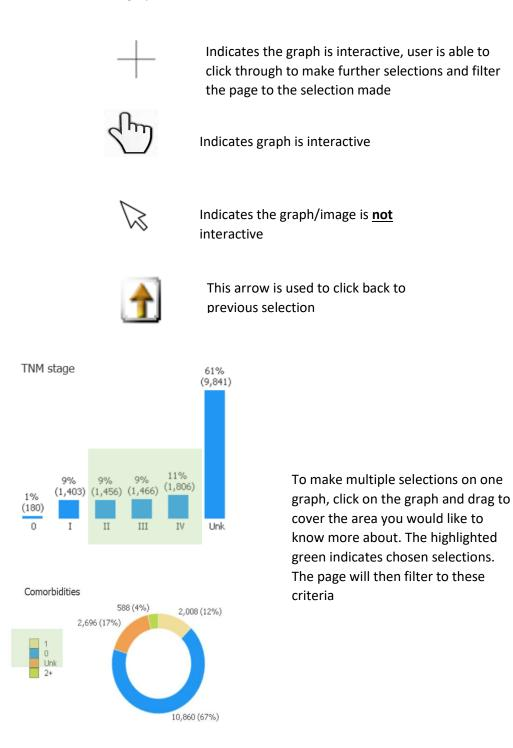
- 2. To make alternative selections:
 - Click on current selection to 'de-select'
 - Or, press 'Ctrl' and click with mouse to make more than one selection
 - Or, click one selection and drag mouse to make additional selections
- 3. To clear current selections, click blue 'Clear all' button under 'Select your data'

Select your data
HHS: Metro South • • Facility: PAH • • • MDT: Breast Multidisciplinary Meeting • • Year: 2011 • • Month • •
Applied filters MDT Freast Multidisciplinary Meeting Facility PAH HHS Metro South Year 2011
Clear all



Interactive graphs

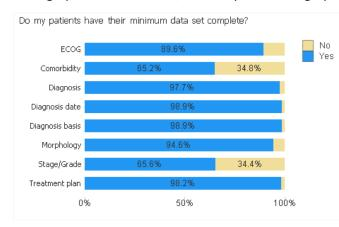
Most graphs on the QOOL Dash are interactive, the **exception** is the 'Do my patients have their minimum data set complete?' found on the MDT Activity page. Please see below for further information on this graph.





Non interactive graphs

Most graphs are interactive, the exception is the graph below:



Further information on patient's with an incomplete data set can be retrieved by clicking on 'Patient Details' Fields which are blank or 'Unk', indicate data is missing for these patients.

Patient Details page and exporting to Excel

There is a vast amount of data available on this page, and further analysis that can take place once this page is exported to Excel.

Patient list	P	atient details
Last name	First name	Date of birth
Doe	Jane	1/01/1960
Doe	Jane	2/01/1960
Doe	Jane	3/01/1960
Doe	Jane	4/01/1960
Doe	Jane	5/01/1960
Doe	Jane	6/01/1960
Doe	Jane	7/01/1960
Doe	Jane	8/01/1960
Doe	Jane	9/01/1960
Doe	Jane	10/01/1960

Click on the blue 'Patient Details' button

(Information on this page is based on selection made on the Dash board)



Patient List - Breast Indicators

Patient UR	Last name 🛆 First name	Date of birth	Sex	Age
0119480		31/03/1972	F	46
0168459	Notes 🕨	08/02/1962	F	56
0114581		24/07/1964	F	54
0138472	Detach	23/10/1947	F	71
0152529		15/07/1932	F	86
0135336	Clear All Selections	06/02/1972	F	46
0039822	Clear An Selections	10/05/1979	F	39
0094928		23/09/1961	F	57
0039868	Print	14/11/1965	F	53
0037665	Send to Excel	30/07/1956	F	62
0125346	Send to Excel	04/02/1940	F	78
0016804	Export	15/04/1966	F	52
0115340	LAPOIL	01/11/1953	F	65

8

Click Right click on the sheet and click 'Send to Excel'

Your selected data will be exported to Excel

MDT Activity	Indicators	Definitions	Help					QOOL-D	ash			E	cancer
Select your data HHS: Sunshine Coast Facility: SCUH		Patient List	- Breast Indicators	8									
MDT MDT Year Diagnosis Year Profile: Breast		781615 0073356 707977 346493 0119480 056942 578884	Last name First name	Date of birth 17/12/1942 25/10/1948 09/11/1959 12/06/1939 31/03/1972 05/01/1952 26/08/1944	F ·	69 60- 58 50- 76 70- 46 40- 60 60- 72 70-	59 SCUI 79 SCUI 49 SCUI 69 SCUI 79 SCUI	Invasive Breat	st 06/07/2017 st 03/01/2017 st 09/03/2015 st 21/02/2018 st 01/05/2012 st 21/12/2016	III Unk I II	Morphology Carcinoma NOS - Infiltrating duct c. Infiltrating duct c. Infiltrating duct c. Infiltrating duct c.	09/03/2015 26/03/2018 01/05/2012 21/12/2016	Excision of lesion Excision of lesion Excision of lesion Excision of lesion Simple mastector Simple mastector
Applied filters BreastCancerInvasive	÷ 1	0168459 0069043 0114581 0042273 0138472 576504		08/02/1962 05/02/1975 24/07/1964 16/09/1959 23/10/1947 31/12/1961	F F F F F	56 50- 42 40- 54 50- 60 71	49 SCU 59 SCU	Invasive Breas	st 08/07/2017	II Unk II	Infiltrating duct c Infiltrating duct c Infiltrating duct c		Excision of lesion Excision of lesion Simple mastecton Excision of lesion Localisation of les
		576504 690884 775903 1946028 046955 293096		27/03/1941 08/11/1942 28/05/1943 02/11/1960 18/02/1968	F F F F	72 69 54 42	el Export			lik 🧿	ClikVie	2W 14 12 10	Simple mastecton Excision of lesion Excision of lesion Excision of lesion
Back to Breast Indicators		805581 259234 262054 752234 783242 0152529		28/01/1952 07/12/1937 04/05/1949 27/04/1961 10/08/1943 15/07/1932	F F	63 The rec 61 52 If you k 72 86		as been opened in a t the case, <u>press he</u>				15 14 10 13 15 19	Excision of lesion Excision of lesion Simple mastecton Simple mastecton Simple mastecton
		602501 028889 806006 131727 0124195 0135336		10/05/1933 07/08/1948 07/08/1948 20/04/1932 24/01/1947	F C	86 83 67 67 79 72 46 86 66						11	- Excision of lesion
		801043 746662 232427 690574 489058 345197 769491		06/02/1972 12/03/1929 11/05/1947 15/11/1945 05/08/1945 20/03/1969 19/05/1956 17/01/1952	F (65 47 61						13 15 10 16 17	- Localisation of lesion Excision of lesion Excision of lesion Excision of lesion Excision of lesion Simple mastector
		737001 670370 488108 759976 704945 166013		01/04/1970 07/11/1960 10/05/1970 17/08/1968 24/04/1956 28/06/1935	F F	63 42 49 45 47 57 81			ок			15 19 15 15 13 16	Excision of lesion Excision of lesion Excision of lesion Simple mastecton Simple mastecton
		503671 0039822 712454 673431	Δ	11/06/1935 10/05/1979 15/08/1952 28/10/1953	F 6	81 80- 39 30- 59 50- 59 50- 59 50-	39 SCUI	Invasive Breas Invasive Breas	st 22/01/2018		Infiltrating duct c - Lobular carcino Infiltrating duct c	26/07/2016 21/02/2018 25/10/2011 04/09/2012	Excision of lesion Re-excision of lesion Excision of lesion

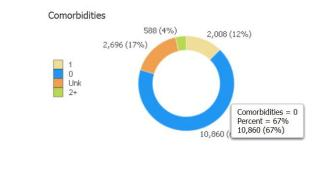


Toolbar functions

Toolba	ar											
Clear		n (•	/ hh	+	7	*	*	Select Bookmark 👻	Select Report 👻	▼ More
	I	Clear			ll selectio efault set		nade,	back	c to			
	•			Moves	back/forv	vard	by or	ne se	lecti	on		
			ì		nd unloc quare ch on							
	Ø				ng object nt selectio	-		ch sł	nows			
	*	ŧ	Sel	ect Book	mark ·	•				arks page, saves ark' for reviewii		t

Additional functionality

1. Results can also be found by hovering over a graph



2.

Hovering over this question mark, provides the user further information